FOOD SAFETY AND STANDARDS AUTHORITY OF INDIA (FSSAI) REGISTRATION

INTRODUCTION:

FSSAI - Food Safety and Standards Authority of India is an autonomous body established under the Ministry of Health & Family Welfare, Government of India. It is an organization that monitors and governs the food business in India. FSSAI License is responsible for protecting and promoting public health through the regulation and supervision of food safety.

FSSAI is an authority to provide a food license to every food business in India. FSSAI makes sure that the food business runs with appropriate license and a quality check. The food businesses are required to follow the FSSAI rules and guidelines. FSSAI is in entirely responsible for setting the standard and principles and controls for the welfare of food businesses in India.

FSSAI License or FSSAI Registration is mandatory before starting any food business. FSSAI Registration is required for all food related businesses such as manufacturers, traders, restaurants, small eateries, grocery shop, importers, exporters, home based food businesses, dairy farms, processors, retailers, e-tailers who are involved in food business must obtain a 14-digit registration Number or a Food license number which must be printed on food packages or Displayed in Premises. This 14 digit FSSAI license number gives data about the producer's permit or enrollment subtle elements, and the assembling state.

TYPES OF LICENSE:

- **BASIC LICENSE**: It is applicable for small food business unit with annual turnover upto Rs. 12.00 lakhs.
- STATE LICENSE: It is applicable for medium food business unit with annual turnover above Rs. 12 lakhs to Rs. 20.00 crores.
- **CENTRAL LICENSE**: It is applicable for large food business unit with annual turnover above Rs. 20.00 crores.

REGISTRATION REQUIREMENT:

For different business units, there is different eligibility criteria which is summarised as under:

ITEMS/ DEALERS	CAPACITY
Food capacity (Milk & milk products, meat &	Upto 100 kg/ltr per day
meat products are not allowed)	
Milk	500 litres per day
Milk Solids	2.5 Metric Ton (MT) per annum
Vegetable oil or the process	Turnover upto Rs. 12.00 lakhs per annum

Meat processing production	Turnover upto Rs. 12.00 lakhs per annum
Slaughtering capacity	2 large animals or 10 small animals or 50
	poultry birds per day
Food units other than the above mentioned	Turnover upto Rs. 12.00 lakhs per annum
Other units- Retailers/ Wholesalers/ Hotels/	Turnover upto Rs. 12.00 lakhs per annum
Transporters/ Canteens, etc	

PROCEDURE FOR OBTAINING REGISTRATION:

- 1. FSSAI registration is initiated by submitting Form A (application) to the Food and Safety Department.
- 2. This application can be accepted or it may be rejected by the Department within 7 days from the date of receipt of an application and the rejection has to be intimated to the applicant in writing
- 3. If the application is accepted, then the department will grant a registration certificate with the registration number and the photo of the applicant.
- 4. FBO should prominently display the certificate of registration at the place of business during the business hours.

DOCUMENTS FOR OBTAINING REGISTRATION:

The common documents required for Basic, State and Central Registration are a passport photo and a photo ID proof.

For State and Central license, the following additional documents will be needed:

- Address proof
- List of food category
- Layout plan
- List of equipment
- NOC from municipality
- Incorporation certificate
- List of directors/partners
- MOA and AOA
- Water test report
- Import Export Code

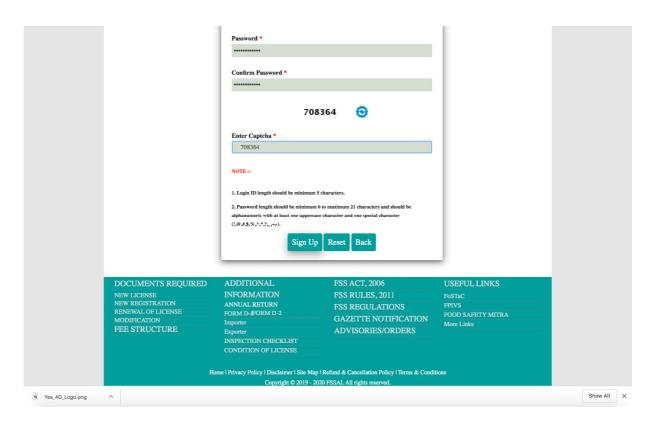
STEP BY STEP PROCEDURE FOR FILING APPLICATION (BASIC REGISTRATION):

Step-1: Go to https://foscos.fssai.gov.in/ and select sign up option on the top right corner

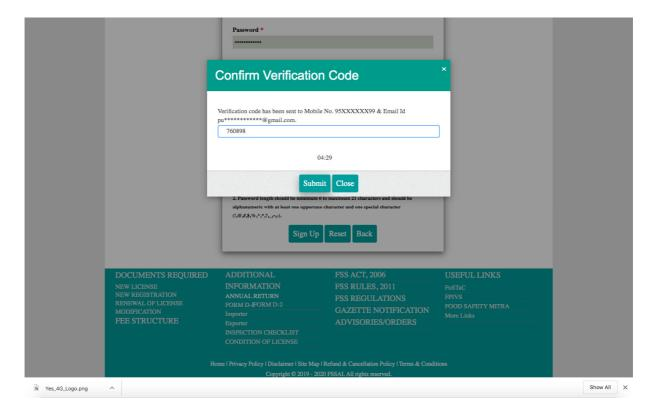


Step-2: Fill in the required details and submit the details by clicking on Signup option

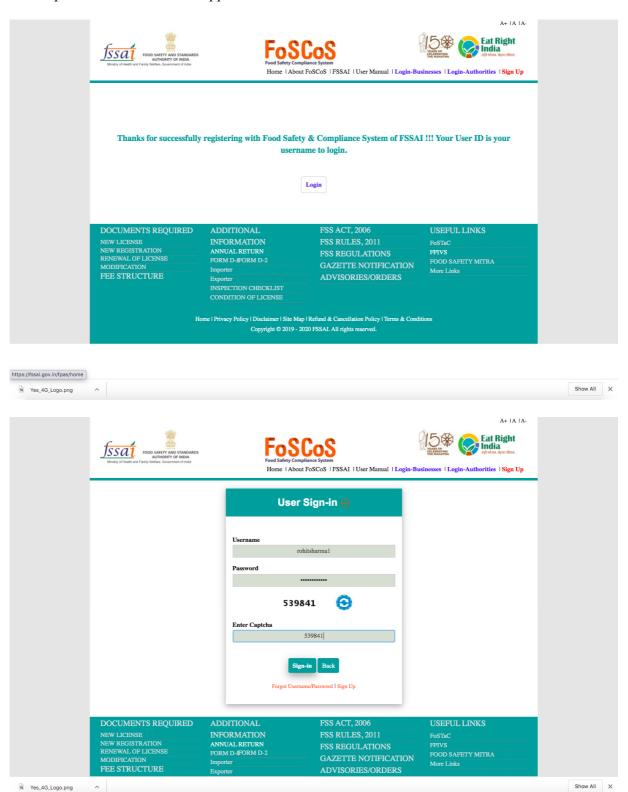
FOOD SAFETY AND STANDARDS AUTHORITY OF RODA. Mining of Health and Family Helder. Counterment of Holds.	Food Safety Compliance System Home About FoSCoS FSSAI User Manual Login-Busine	Eat Right India and wheat don't other.	
	Sign Up		
	Applicant Name * Rohit Sharma		
	Email • purohitmegha16@gmail.com		
	Mobile No. * 9582864499		
	Login Id • rohitsharma l		
	Password *		
	Confirm Password *		
	708364 👴		
	Enter Captcha * 708364		



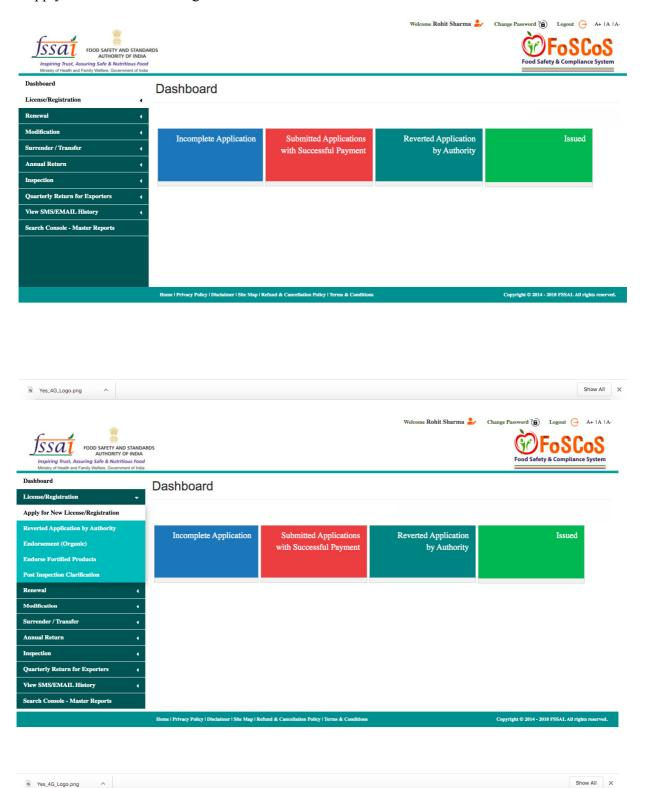
Step-3: Enter the OTP received on Mobile number and email ID and click on submit option



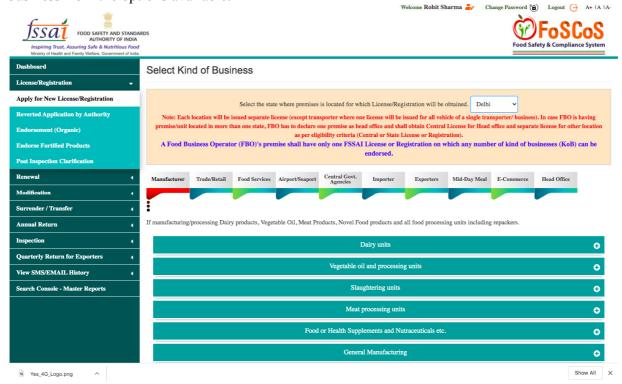
Step-4: after successful verification, you will be directed towards the login page. Fill in the user ID and password to submit the application.



Step-5: Click on License registration link available in the dashboard and choose the option "Apply for New License/Registration"

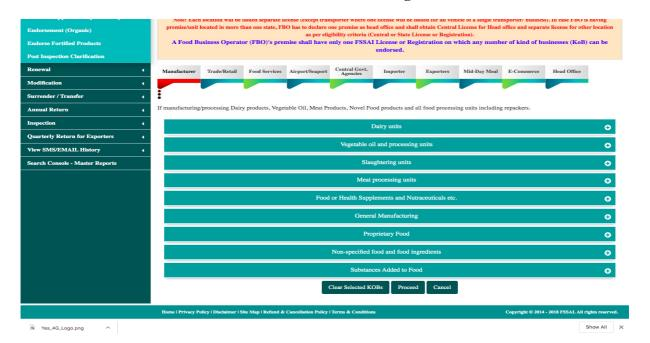


Step-6: Select the state where the business is located and thereafter select the category of the business from the options available.

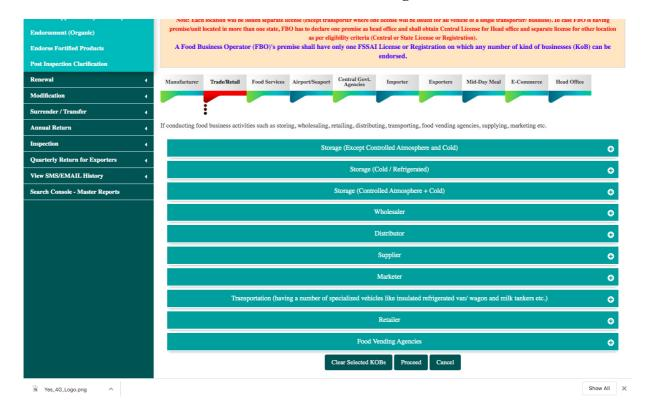


The various categories and sub-categories are as under:

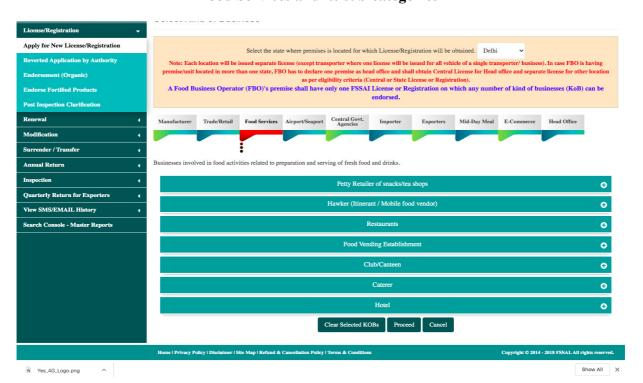
Manufacturer and its sub-categories



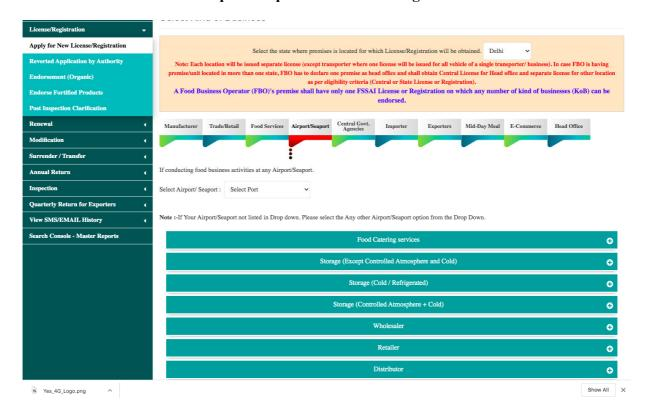
Trade/Retail and its sub-categories



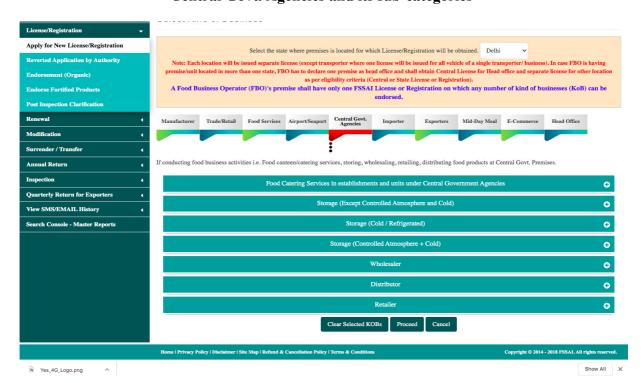
Food Services and its sub-categories



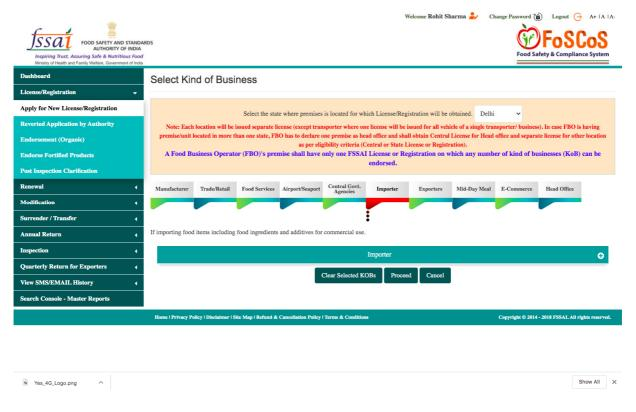
Airport/Seaport and its sub-categories



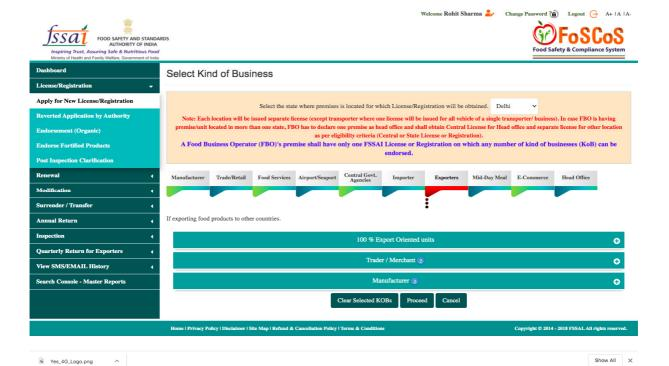
Central Govt. Agencies and its sub-categories



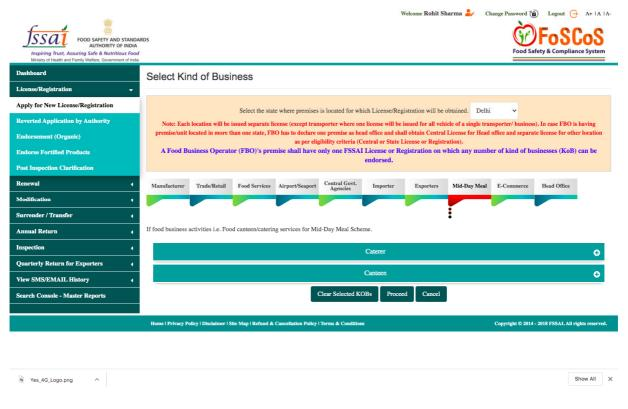
Importer and its sub-categories



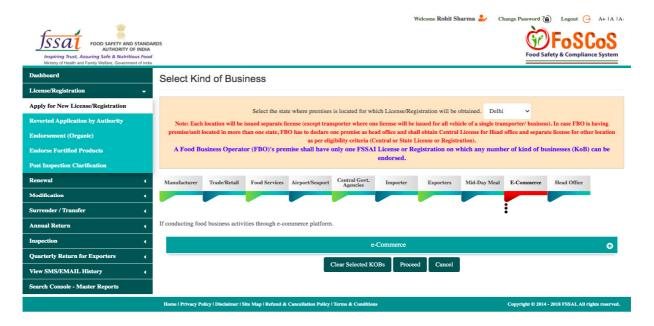
Exporter and its sub-categories



Mid-Day Meal and its sub-categories

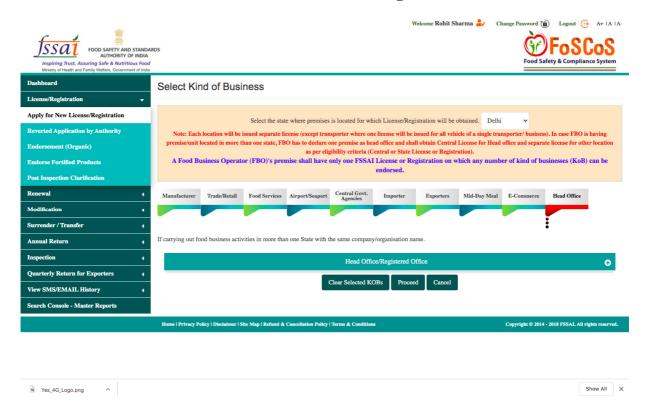


E-Commence and its sub-categories



® Yes_40_Logo.png ↑

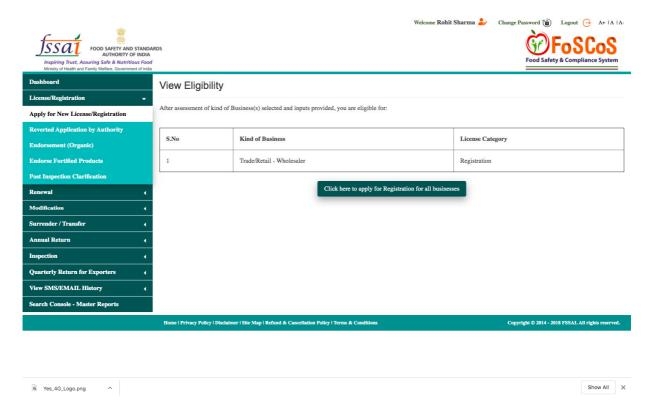
Head Office and its sub-categories



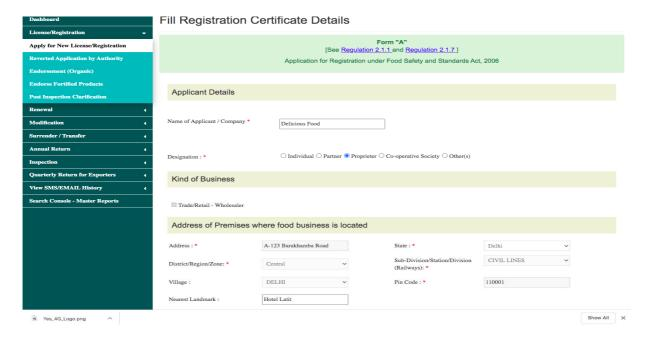
Step-7: After selecting Category and Sub- category, select your turnover and click on proceed



Step-8: Click on "Apply for registration for all businesses"

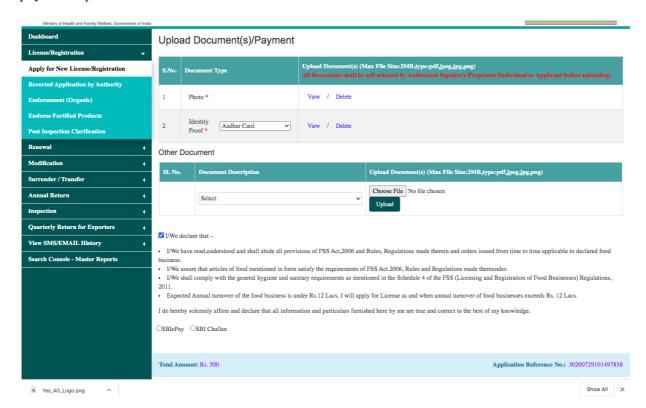


Step-9: Upon clicking on apply for registration for all business, you will be directed to form A wherein you will be required to fill the details as below:



Corres	pondence Address			
Address: *	A-123 Barakhamba Road	State: *	Delhi	~
District/Reg	gion/Zone : *	Sub-Division/Station/Division (Railways): *	CIVIL LINES	~
Village:	DELHI	Pin Code: *	110001	
Contac	t Details			
Tel No:	01120000000	Mobile No: • +91 - 958	2864499	
Fax:			egha16@gmail.com	
	ase the number(s) are a Private Party or common number(s),			
Contact Per	son: * Rohit Sharma			
Years y	ou want to apply for			
No. of year	s you want to apply for : * 5	✓ Years		
Details	of food items proposed to be manufacture	d or sold		
	standardised food products are allowed to be manufactured	as per the list available on FoSCoS.]		
SI. No.	Name of the food category			Action
				Show
No. of year	s you want to apply for : * 5	✓ Years		
No. of year	s you want to apply for : *	Years		
	s you want to apply for : * 5 of food items proposed to be manufacture			
Details		d or sold		
Details	of food items proposed to be manufacture	d or sold		Action
Details	of food items proposed to be manufacture standardised food products are allowed to be manufactured.	d or sold		Action Save & Add
Details [Note: Only SI. No.	of food items proposed to be manufactured standardised food products are allowed to be manufactured. Name of the food category 05 - Confectionery	d or sold as per the list available on FoSCoS.]		
Details [Note: Only SI. No.	of food items proposed to be manufactured standardised food products are allowed to be manufactured. Name of the food category	d or sold as per the list available on FoSCoS.]		
Details [Note: Only Si. No.	of food items proposed to be manufactured standardised food products are allowed to be manufactured. Name of the food category 05 - Confectionery afety Mitra Details(If Applicable)	d or sold as per the list available on FoSCoS.]		
Details [Note: Only Si. No.	of food items proposed to be manufactured standardised food products are allowed to be manufactured. Name of the food category 05 - Confectionery	d or sold as per the list available on FoSCoS.]		
Details [Note: Only SI. No.	of food items proposed to be manufactured standardised food products are allowed to be manufactured. Name of the food category 05 - Confectionery afety Mitra Details(If Applicable)	d or sold as per the list available on FoSCoS.]		
Details [Note: Only SI. No.	of food items proposed to be manufactured standardised food products are allowed to be manufactured. Name of the food category 05 - Confectionery afety Mitra Details(If Applicable)	d or sold as per the list available on FoSCoS.]		
Details [Note: Only Sl. No.	of food items proposed to be manufactured standardised food products are allowed to be manufactured. Name of the food category 05 - Confectionery afety Mitra Details(If Applicable) Enter FSM No. Add	d or sold as per the list available on FoSCoS.]		
Details [Note: Only SI. No. Food S FSM No.:	of food items proposed to be manufactured standardised food products are allowed to be manufactured. Name of the food category 05 - Confectionery afety Mitra Details(If Applicable) Enter FSM No. Add	d or sold as per the list available on FoSCoS.]		
Details [Note: Only SI. No. Food S FSM No.:	of food items proposed to be manufacture standardised food products are allowed to be manufactured. Name of the food category 05 - Confectionery afety Mitra Details(If Applicable) Enter FSM No. Add	d or sold as per the list available on FoSCoS.] DD-MM-YYYY		
Details [Note: Only SI. No. Food S FSM No.:	of food items proposed to be manufactured standardised food products are allowed to be manufactured. Name of the food category 05 - Confectionery afety Mitra Details(If Applicable) Enter FSM No. Add	d or sold as per the list available on FoSCoS.]	/A	
Details [Note: Only Sl. No. Food S FSM No.: Other I In case of by Source of W	of food items proposed to be manufacture standardised food products are allowed to be manufactured. Name of the food category 05 - Confectionery afety Mitra Details(If Applicable) Enter FSM No. Add	d or sold as per the list available on FoSCoS.] DD-MM-YYYY	/A	
Details [Note: Only SI. No. Food S FSM No.: Other I In case of by Source of W	of food items proposed to be manufactured standardised food products are allowed to be manufactured. Name of the food category 05 - Confectionery afety Mitra Details(If Applicable) Enter FSM No. Add Details ssiness – intended date of start:	DD-MM-YYYY O Public Private O Other(s) O No	/A	
Details [Note: Only SI. No. Food S FSM No.: Other I In case of by Source of W	of food items proposed to be manufactured standardised food products are allowed to be manufactured. Name of the food category 05 - Confectionery afety Mitra Details(If Applicable) Enter FSM No. Add Details ssiness – intended date of start:	DD-MM-YYYY Public Private Other(s) No	/A	

Step-10: After successful submitting of details, upload the desired documents and select the payment option.



If SBI challan option is selected, online challan is generated. Take printout of the challan and make the payment of Rs. 500.00 at any SBI branch.



Note: All the documents needs to be submit in hard copy to the concerned FSSAI regional office within 15 days of submitting of online application.

Upon successful verification of documents, the Regional Office shall grant the FSSAI license/certificate.

RENEWAL OF FSSAI LICENSE

The FSSAI license is essential to commence the food business, similarly it is imperative to renew the license. The license is issued for a validity of 1 year or 5 years, so the business must apply for renewal 30 days prior to the expiry of current license. FSSAI has introduced an online application called Food Licensing and Registration System (FLRS) so businesses can apply online for the licences.

The FLRS is utilized in five Regional Offices for the issue of licenses and entitlements. They are:

- Northern Region -New Delhi
- Eastern Region Kolkata
- North Eastern Region Guwahati
- Western Region Mumbai and Kerala
- Southern Region Chennai